

Q1/23 Earnings Summary April 26, 2023

AltaGas



Forward-Looking Information

FORWARD-LOOKING INFORMATION

This presentation contains forward-looking information (forward-looking statements). Words such as "may", "can", "would", "could", "should", "will", "intend", "plan", "anticipate", "poleeve", "aim", "seek", "propose", "contemplate", "continue", "objective", "continue", "objective", "continue", "objective", "continue", "outlook", "vision", "opportunity" and similar expressions suggesting future events or future performance, as they relate to the Corporation or any affiliate of the Corporation, are intended to identify forward-looking statements. In particular, this presentation contains forward-looking statements with respect to, among other things, business objectives, strategy, expected growth, results of operations, performance, business projects and opportunities and financial results. Specifically, such forward-looking statements included in this document include, but are not limited to, statements with respect to the following: anticipated construction, impacts and in-service date of three new VLGCs; AltaGas' ability to de-risk its global export business and operate in strong partnership with its customers; AltaGas' belief that REEF will bolster AltaGas' first mover advantage and differentiated LPG value proposition; potential development of AltaGas' REEF project and ability to operate with industry-leading environmental stewardship; AltaGas' planned CEO leadership succession process and expected timing thereof; 2023 normalized EBITDA guidance of \$1.5 to \$1.6 billion; 2023 normalized EBITDA for 2023; expected 4-year 12% CAGR; expected invested capital expenditures of approximately \$90 to 43 percent of normalized EBITDA for 2023; expected 4-year 12% CAGR; expected invested capital expenditures of approximately \$90 million in 2023, plus \$90 million of 2022 Midstream capex rollover; anticipated segment allocation and focus of capital expenditures in 2023; and AltaGas' strategy, priorities and focus with regard to its Utilities and Midstream segments.

These statements involve known and unknown risks, uncertainties and other factors that may cause actual results, events and achievements to differ materially from those expressed or implied by such statements. Such statements reflect AltaGas' current expectations, estimates, and projections based on certain material factors and assumptions at the time the statement was made. Material assumptions include: effective tax rate of approximately 22 percent, U.S./Canadian dollar exchange rates; inflation; interest rates, credit ratings, regulatory approvals and policies; expected commodity supply, demand and pricing; volumes and rates; propane price day variance from normal; pension discount rate; financing initiatives; the performance of the businesses underlying each sector; impacts of the hedging program; weather; frac spread; access to capital; future operating and capital costs; timing and receipt of regulatory approvals; seasonality; planned and unplanned plant outages; timing of in-service dates of new projects and acquisition and divestiture activities; taxes; operational expenses; returns on investments; dividend levels; and transaction costs.

AltaGas' forward-looking statements are subject to certain risks and uncertainties which could cause results or events to differ from current expectations, including, without limitation: risks related to conflict in Eastern Europe; health and safety risks; operating risks; infrastructure; natural gas supply risks; volume throughput; service interruptions; transportation of petroleum products; market risk; inflation; general economic conditions; cyber security, information, and control systems; climate-related risks; environmental regulation risks; interest rotes; interest related risks; interest rates; interest rat

Many factors could cause AltaGas' or any particular business segment's actual results, performance or achievements to vary from those described in this press release, including, without limitation, those listed above and the assumptions upon which they are based proving incorrect. These factors should not be construed as exhaustive. Should one or more of these risks or uncertainties materialize, or should assumptions underlying forward-looking statements prove incorrect, actual results may vary materially from those described in this presentation as intended, planned, anticipated, believed, sought, proposed, estimated, forecasted, expected, projected or targeted and such forward-looking statements included in this presentation, should not be unduly relied upon. The impact of any one assumption, risk, uncertainty, or other factor on a particular forward-looking statement cannot be determined with certainty because they are interdependent and AltaGas' future decisions and actions will depend on management's assessment of all information at the relevant time. Such statements speak only as of the date of this presentation. AltaGas does not intend, and does not assume any obligation, to update these forward-looking statements except as required by law. The forward-looking statements contained in this presentation are expressly qualified by these cautionary statements.

Financial outlook information contained in this presentation about prospective financial performance, financial position, or cash flows is based on assumptions about future events, including economic conditions and proposed courses of action, based on AltaGas management's (Management) assessment of the relevant information currently available. Readers are cautioned that such financial outlook information contained in this presentation should not be used for purposes other than for which it is disclosed herein.

Additional information relating to AltaGas, including its quarterly and annual MD&A and Consolidated Financial Statements, AIF, and press releases are available through AltaGas' website at www.altagas.ca or through SEDAR at www.sedar.com.

NON-GAAP MEASURES

This presentation contains references to certain financial measures that do not have a standardized meaning prescribed by US GAAP and may not be comparable to similar measures presented by other entities. The non-GAAP measures and their reconciliation to US GAAP financial measures are shown in AltaGas' Management's Discussion and Analysis (MD&A) as at and for the period ended March 31, 2023. These non-GAAP measures provide additional information that management believes is meaningful regarding AltaGas' operational performance, liquidity and capacity to fund dividends, capital expenditures, and other investing activities. Readers are cautioned that these non-GAAP measures should not be construed as alternatives to other measures of financial performance calculated in accordance with US GAAP.

EBITDA is a measure of AltaGas' operating profitability prior to how business activities are financed, assets are amortized, or earnings are taxed. EBITDA is calculated from the Consolidated Statements of Income (Loss) using net income (loss) adjusted for pre tax depreciation and amortization, interest expense, and income tax expense (recovery). Normalized EBITDA includes additional adjustments for transaction costs related to acquisitions and dispositions, unrealized losses (gains) on risk management contracts, gains on investments, gains on sale of assets, restructuring costs, dilution loss on equity investment, provisions (reversal of provisions) on assets, provisions on investments accounted for by the equity method, foreign exchange gains, and accretion expenses related to asset retirement obligations. AltaGas presents normalized EBITDA as a supplemental measure. Normalized EBITDA is used by Management to enhance the understanding of AltaGas' earnings over periods. The metric is frequently used by analysts and investors in the evaluation of entities within the industry as it excludes items that can vary substantially between entities depending on the accounting policies chosen, the book value of assets, and the capital structure.

Normalized earnings per share is calculated with reference to normalized net income divided by the average number of shares outstanding during the period. Normalized net income is calculated from the Consolidated Statements of Income (Loss) using net income (loss) applicable to common shares adjusted for transaction costs related to acquisitions and dispositions, unrealized losses (gains) on risk management contracts, non-controlling interest portion of non-GAAP adjustments, gains on investments, gains on sale of assets, provisions on assets, restructuring costs, dilution loss on equity investment and provisions on investments accounted for by the equity method. Normalized net income per share is used by Management to enhance the comparability of AltaGas' earnings, as these metrics reflect the underlying performance of AltaGas' business activities. Funds from operations is calculated from the Consolidated Statements of Cash Flows and is defined as cash from operations before net changes in operating assets and liabilities and expenditures incurred to settle asset retirement obligations.

Key Highlights

AltaGas Delivered Strong Results and Continues to Execute on Strategic Plan

- Normalized EPS¹ was \$0.98 in the first quarter of 2023 compared to \$1.02 in the first quarter of 2022, while GAAP EPS² was \$1.58 in the first quarter of 2023 compared \$1.27 in the first quarter of 2022.
- Normalized EBITDA¹ was \$582 million in the first quarter of 2023 compared to \$574 million in the first quarter of 2022, while income before income taxes was \$619 million in the first quarter of 2023 compared to \$504 million in the first quarter of 2022.
- Normalized FFO per share¹ was \$1.63 in the first quarter of 2023 compared to \$1.65 in the first quarter of 2022, while Cash from Operations per share³ was \$2.10 in the first quarter of 2023 compared to \$2.44 in the first quarter of 2022. Higher normalized EBITDA and lower normalized current income tax expense1 was offset by higher interest expense.
- The Utilities segment reported normalized EBITDA of \$401 million in the first quarter of 2023 compared to \$408 million in the first quarter of 2022, while income before taxes was \$590 million in the first quarter of 2023 compared to \$426 million in the first quarter of 2022. The quarter included AltaGas making strong ongoing asset investments on behalf of its customers across the network, favorable foreign exchange rates, offset by warmer weather impacts in Michigan and the District of Columbia (D.C.), and weaker year-over-year performance at the Retail gas business, which was principally driven by the timing of swaps.
- The Midstream segment reported normalized EBITDA of \$183 million in the first quarter of 2023 compared to \$174 million in the first quarter of 2022, while income before taxes in the segment was \$138 million in the first quarter of 2023 compared to income before taxes of \$159 million in the first quarter of 2022. There were several positive and negative contributors underpinning the modest year-over-year variance. The quarter included strong operations and year-over-year volume growth across global exports, higher fractionation volumes and realized pricing, and the favourable resolution of contingencies, offset by higher rail and ocean freight costs, modestly lower gas processing volumes due to the lost contribution of the Aitken Creek gas processing facility that was divested in the second quarter of 2022, and lower realized Asian-to-North American butane spreads in the global exports business. On a forward-looking basis, Asian-to-North American butane spreads are more constructive for 2023 and 2024 forward strip pricing.
- In February 2023, AltaGas reached an agreement with Southern California Edison for the purchase of resource adequacy attributes from the Blythe facility from January 1, 2024, through December 31, 2027. AltaGas believes that the agreement reiterates the long-term demand for Blythe to provide stable and affordable power supply, and support California's longer-term energy needs.
- In February 2023, AltaGas reached an agreement with an investment grade counterparty to extend the existing throughput and marketing agreement at the Ferndale liquefied petroleum gases (LPG) Export Terminal by five years through 2033. The extension is aligned with AltaGas' long-term focus of de-risking the global exports business and operating in strong partnership with its customers to drive the best collective outcomes for all parties.



Key Highlights Continued

- On March 1, 2023, AltaGas closed the divestiture of its Alaskan Utilities to TriSummit Utilities Inc. for US\$800 million (approximately CAD\$1.1 billion), prior to closing adjustments. Sale proceeds were used to reduce debt while providing AltaGas with the financial flexibility to advance its strong growth opportunities across the Midstream and Utilities platforms over the coming years.
- On April 4, 2023, AltaGas and Royal Vopak (Vopak) executed definitive agreements for a new 50/50 joint venture to further evaluate development of the Ridley Island Energy Export Facility (REEF), a large-scale LPG and bulk liquids terminal and marine infrastructure on Ridley Island. Development of REEF would further bolster AltaGas' first mover advantage and differentiated LPG value proposition through continuing to connect domestic customers to premium global downstream markets and add export capacity for Western Canada's growing LPG volumes. Should REEF reach a positive final investment decision (FID), the facility is planned to be developed and brought online in phases and have the capability to export LPGs, methanol, and other bulk liquids that are vital for everyday life. Vopak, AltaGas, and the Prince Rupert Port Authority have been working closely with First Nations rights holders and key stakeholders, including the local communities in Northwestern British Columbia and the Federal and Provincial regulators, to deliver a project that will operate with industry-leading environmental stewardship and has been granted the key federal and provincial permits to construct the first phase of the project.
- Subsequent to quarter end, AltaGas reached an agreement for a seven-year time charter with two one-year optional extensions for a new 86,700 cubic meter dual-fuel Very Large Gas Carrier (VLGC) with delivery expected in the first half of 2026. The agreement extends AltaGas' value chain reach into Asia, will reduce maritime shipping costs by approximately 25 percent relative to current Baltic freight forward pricing, and lowers pricing volatility on a long-term basis. The incremental time charter builds on the two new dual-fuel VLGCs that AltaGas will be taking delivery of in late 2023 and early 2024, which will reduce AltaGas' maritime shipping costs and provides long-term pricing visibility.
- As announced on November 21, 2022, Randy Crawford, AltaGas' President and CEO, will retire from the Company in the first half of 2023 as part of a planned leadership succession process with a successor to be announced before the end of second quarter of 2023. The succession process remains on track with AltaGas expecting to announce a new President and CEO prior to June 30, 2023.
- Following a solid first quarter, AltaGas is reiterating its 2023 full year guidance ranges for normalized EBITDA of \$1.5 billion to \$1.6 billion, and normalized EPS guidance of \$1.85 \$2.05, compared to actual normalized EBITDA of \$1.54 billion, normalized EPS¹ of \$1.89 and GAAP EPS² of \$1.42 in 2022. AltaGas continues to target delivering regular, sustainable, and annual dividend increases that compound in the years ahead with an anticipated five to seven percent compounded annual growth rate through 2026. Annual dividend increases will be a function of financial performance and determined by the Board on an annual basis.

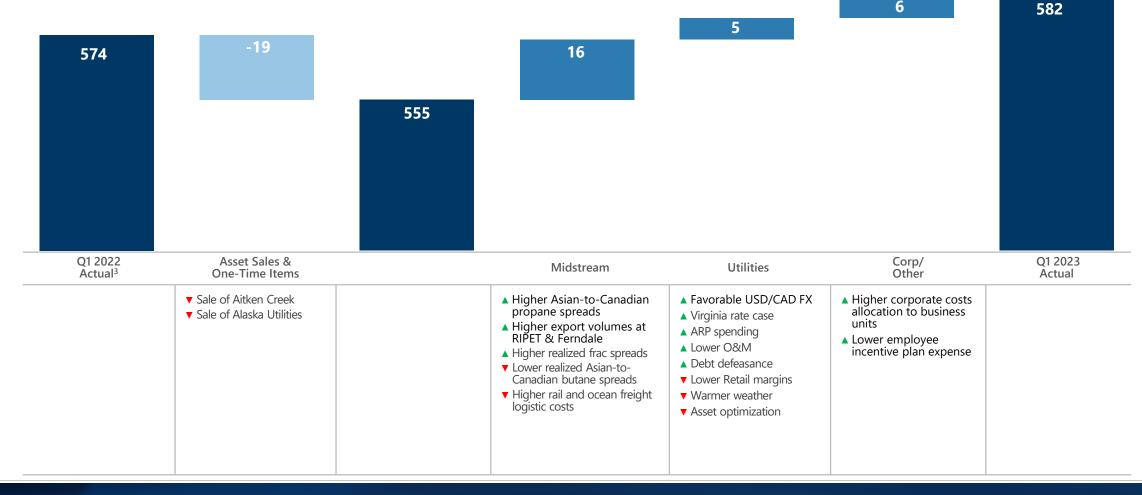


Q1 2023 Financial Results Summary



Consolidated: Q1/23 vs. Q1/22

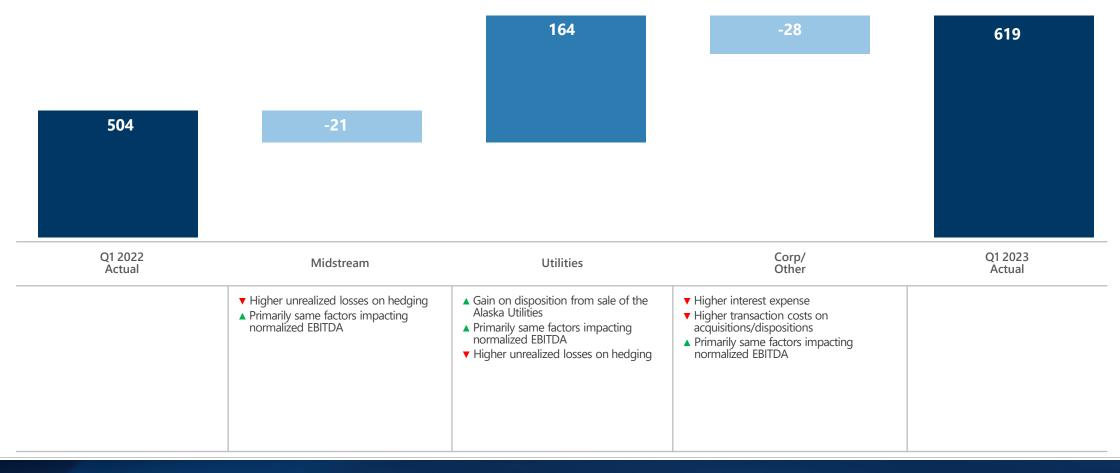
Normalized EBITDA^{1,2}





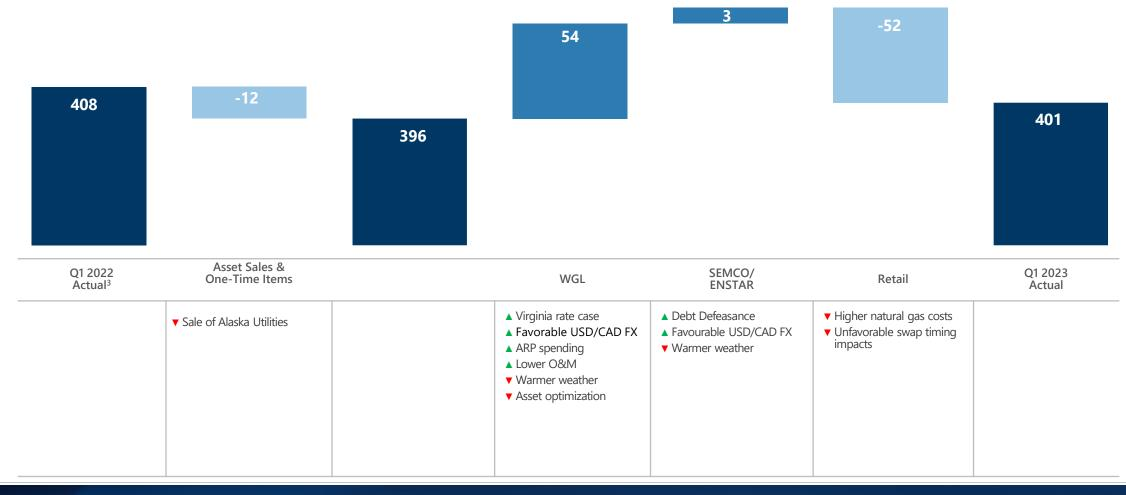
Consolidated: Q1/23 vs. Q1/22

Income Before Income Taxes¹



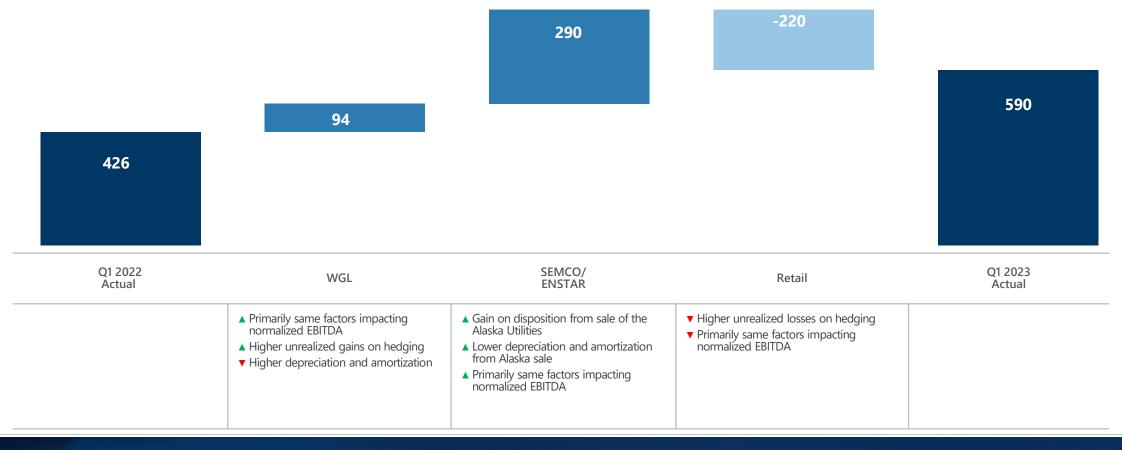
Utilities: Q1/23 vs. Q1/22

Normalized EBITDA^{1,2}



Utilities: Q1/23 vs. Q1/22

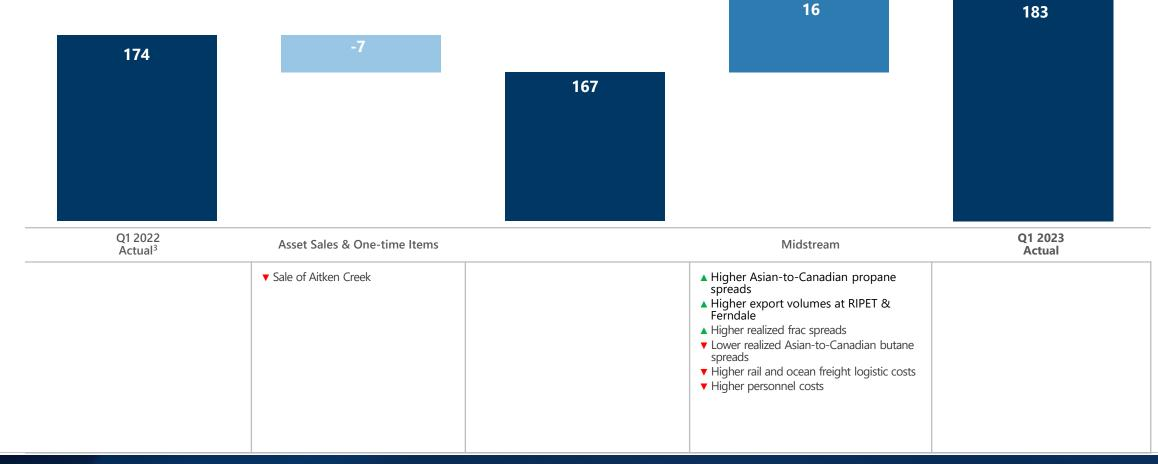
Income Before Income Taxes¹



Midstream: Q1/23 vs. Q1/22

Normalized EBITDA^{1,2}

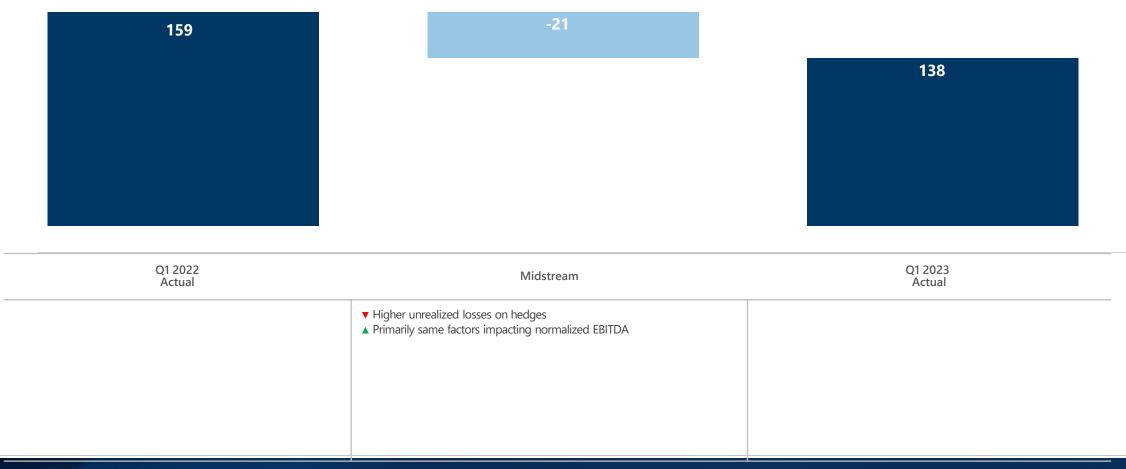
(\$ millions)



10

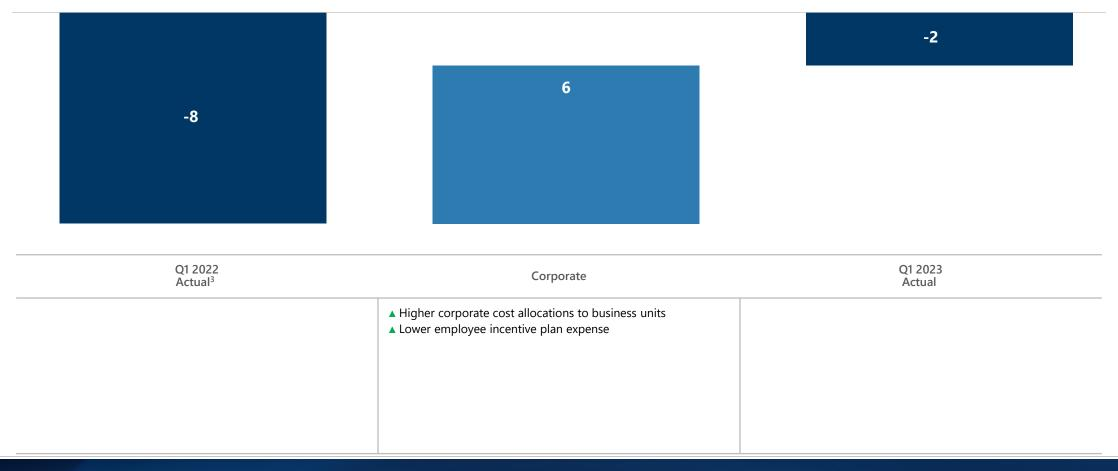
Midstream: Q1/23 vs. Q1/22

Income Before Income Taxes¹



Corporate/Other: Q1/23 vs. Q1/22

Normalized EBITDA^{1,2}



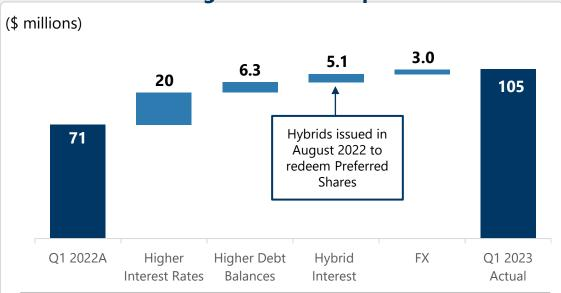
Corporate/Other: Q1/23 vs. Q1/22

Loss Before Income Taxes¹



Net Debt and Interest Expense Reconciliation – Q1 2023

Year-Over-Year Change in Interest Expense²_



- Q1 2023 interest expense was higher than 2023 run rate due to several factors
- Higher than normal seasonal debt balances driven by higher working capital associated with 2022 seasonal storage build at elevated gas prices.
- \$5.1 million incremental Hybrid interest expense associated with Hybrids issued to redeem preferred shares.
- FX Stronger U.S. dollar.
- Offset by the Alaska utility sale de-leveraging event on March 1, 2023.

Q1/23 vs. 2022 Year-End Net Debt¹ Reduction²

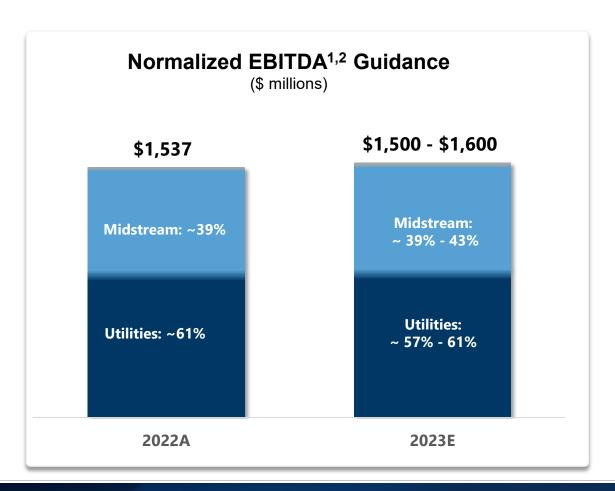


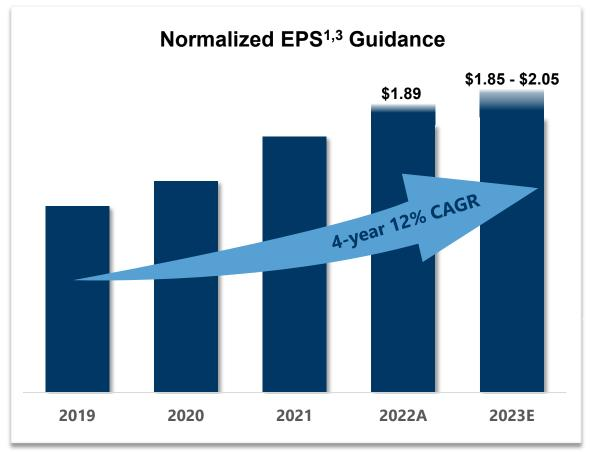
- Strong progress towards medium-term target of <5x net debt/EBITDA through significant de-leveraging in Q1 2023
- Proceeds from the Alaskan Utilities sale that closed on March 1, 2023, were used to reduced net debt by ~\$1.1 billion CAD.
- **Significant working capital unwind of \$400 million** during the first quarter associated with seasonal gas storage withdrawals at elevated gas prices in the summer 2022.

2023 Guidance

Growth in Base Business Underpins Strong EPS Growth

Strategy focused on growing earnings per share and creating durable long-term earnings growth.







3. Nearest GAAP measure of Net Income per Common Share for the full year 2022 was \$1.42. See "Forward-looking Information"

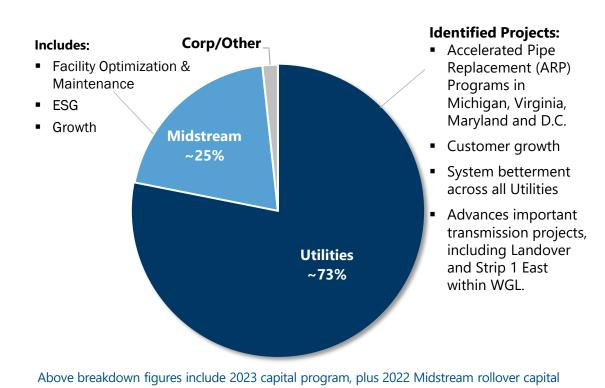
Non-GAAP financial measure; see discussion in the advisories.

Nearest GAAP measure of Net Income Before Income Taxes for the full year 2022 was \$716 million.

2023 Capital Allocation

Discipline Capital Growth Drives Strong Risk-adjusted Returns

~\$930 million of invested capital expenditures^{1,2} focused on high-quality Utilities and Midstream projects driving strong risk-adjusted returns and long-term earnings growth, with additional \$90 million of 2022 Midstream capex rollover



Capital Allocation Criteria:

- Risk-adjusted returns exceed hurdle rates, which includes base cost of capital, a value creation hurdle and required margin of safety to match risk parameters
- Strategic fit that has the prospect of continued **organic growth**
- Provides long-term earnings and cash flow durability
- Strong commercial underpinning and continue to leave AltaGas positioned for where the market is heading
- Reasonable cash-on-cash payback periods that does not leave the risk of stranded or long-term non-productive capital

Non-GAAP financial measure; see discussion of non-GAAP measures included in the Q4 2022 earnings news release and MD&A available at www.altagas.ca



One Strong Platform Focused on Connecting Customers and Markets

Investing for the Benefit of all Stakeholders



A leading energy infrastructure platform that invests in and operates long-life infrastructure assets that provide resilient and durable value for our stakeholders.

Everyday we are focused on connecting customers and markets in the most efficient manner possible.

AltaGas (ALA-TSX)

~\$6.5B Market Cap4

~3,000 **Employees** ~\$15.5B

~60% Utilities / FV⁴ 40% Midstream

~\$22B

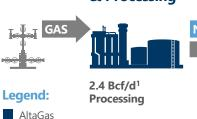
Total Assets



Gas Gathering Wellhead & Processing

Legend:

■ Third-Party





65,000 Bbl/d2 6 Facilities: Sales: Local and

U.S. Markets

NGL Extraction

& Fractionation



C3 & C4

Transportation, **Storage& Rail Logistics**







Export

VLGC to Asia & Global Markets

Global

Markets



2 Terminals: RIPET. Ferndale

Regulated Gas Distribution: US\$4.9B Rate Base⁴




~551.000 customers

~513.000 customers

Midstream Activities







Integrated Midstream Business – from wellhead to global markets





Retail Energy Marketing

(High single-digit growth - 2023-2027,

Sell natural gas and power directly to residential, commercial, and industrial customers

Other Services

Efficiency, Technology, Transportation, and Generation



Contact Information

For more information visit www.altagas.ca or reach out to one of the following:

Jon Morrison

Senior Vice President, Corporate

Development and Investor Relations

Jon.Morrison@altagas.ca

Investor Inquiries

1-877-691-7199

investor.relations@altagas.ca

Adam McKnight

Director, Investor Relations
Adam.McKnight@altaqas.ca

Media Inquiries

1-403-206-2841

media.relations@altagas.ca

Daine Biluk

Director, Corporate Development and Investors Relations

daine.biluk@altagas.ca